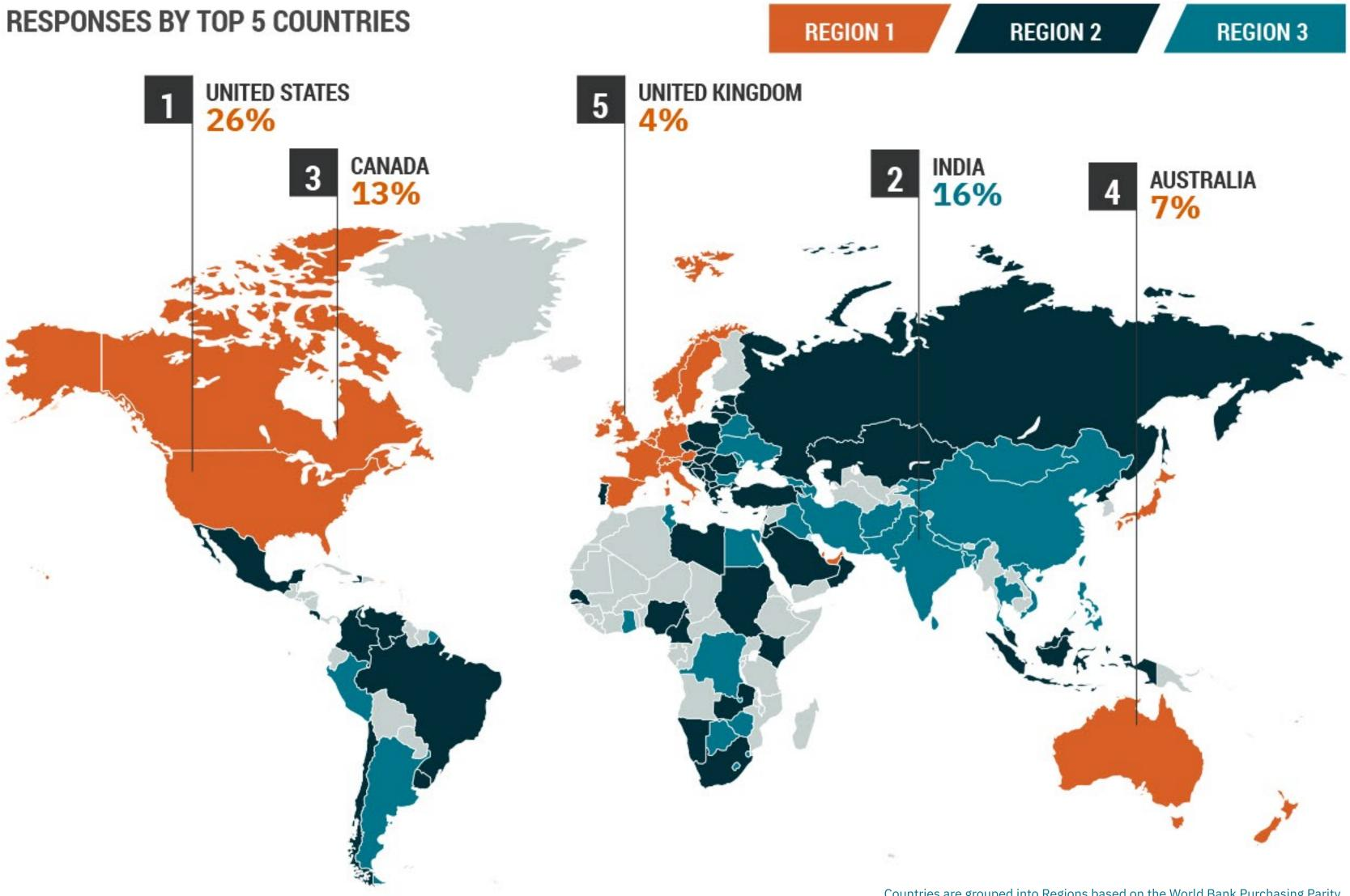


CAREER OPPORTUNITIES

129 COUNTRIES

5491 RESPONDENTS



Countries are grouped into Regions based on the World Bank Purchasing Parity. Refer to page 45 of the report for the full list of participating countries by regions

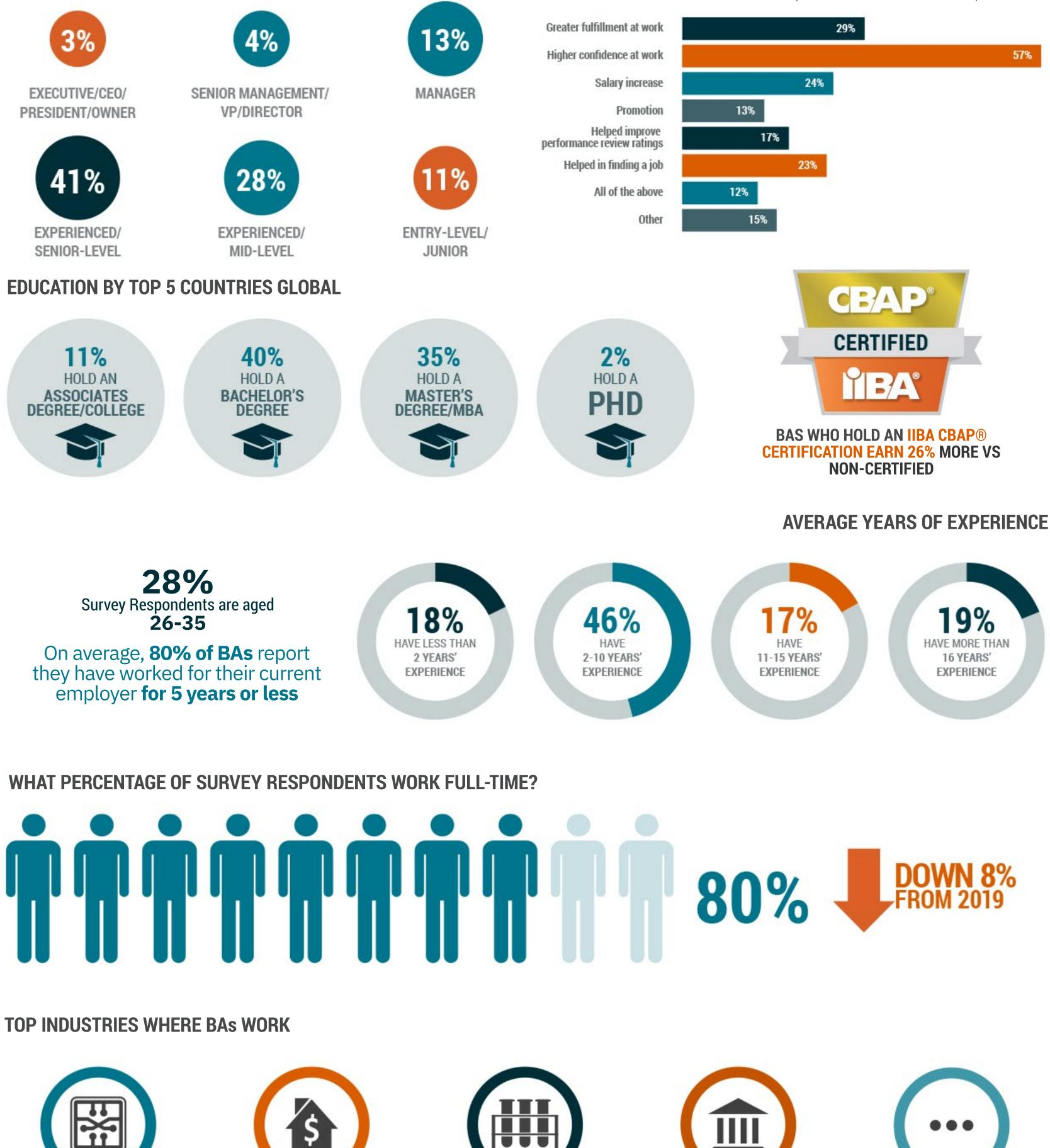


BAs WHO HOLD AT LEAST ONE CERTIFICATION EARN 13% HIGHER THAN NON-CERTIFIED RESPONDENTS

BAs WHO HOLD ONE OR MORE IIBA CERTIFICATIONS EARN 12% MORE THAN AVERAGE**

BENEFITS OF CERTIFICATION

Respondents were able to make multiple selections






WHAT TYPE OF ORGANIZATION DO YOU WORK FOR?



REQUIRED COMPETENCIES AND SKILL SETS Respondents were able to make multiple selections





CYBERSECURTY SKILLS RANKED IN ORDER OF IMPORTANCE Respondents were able to make multiple selections





SKILLS IMPORTANT FOR BAS PRACTICING BUSINESS DATA ANALYTICS

Respondents were able to make multiple selections



*In Structured Query Language (SQL), Statistics, Data Visualization, Data Story Telling



Become a Member and Receive the Full Report

IIBA members have exclusive access to leading content, including the full report of the 2020 Global Business Analysis Salary Survey.

Learn more at www.iiba.org/membership

THANK YOU TO OUR SPONSORS



PennState Smeal College of Business

Office of Professional **Graduate Programs**

Laserfiche®

THANK YOU TO OUR GLOBAL SUPPORTERS



Anelox





Blackmetric Business Solutions

Techcanvass

All salary data reported in U.S. dollars.

A detailed salary survey guide will be available to IIBA members in Q4 2020.

The statistical significance has been calculated to be + or – 3% based on # and quality of respondents & the breakdown of the regions

IIBA conducted salary surveys in 2009, 2010, 2013, 2017, 2018, 2019

* average salary excludes results below \$25,000 USD

****** average vs non-certified individuals